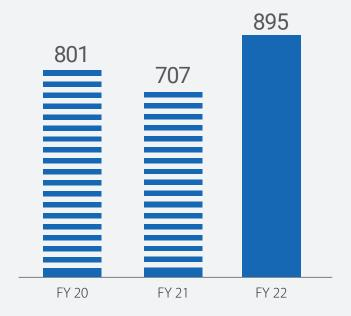
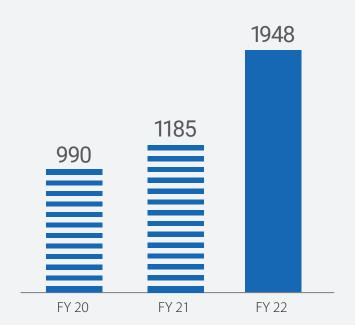
Our Performance Highlights

TOTAL CONSOLIDATED INCOME



BUSINESS ACQUISITION



FY 2021-22 proved to be an exceptional year in the company's 60 year history. The year closed at Rs 895 Cr in total consolidated income and Rs 1948 Cr in order acquisition, highest ever.

895 Cr

Total Consolidated Income

1948 Cr

Business Acquisition

64%

Growth in Business
Acquisition Over
Previous Year





4529 kWh

Energy Consumption by TCE Offices

NATURAL CAPITAL

Through our technology-enabled solutions, we also help our clients by engineering infinite possibilities to preserve natural resources and promote sustainability. Some of the projects that we undertake in water, waste management, smart cities, mining & metals, etc. are specifically addressed at natural capital enhancement for the environment as a whole.

82.5%
Utilisation of People

84%

Diversity

16%

Women

Training Person days per employee

HUMAN CAPITAL

People are at the heart of our business. Collective skills, knowledge and capabilities of our employees and contract staff help us engineer infinite possibilities.



16

Project, Sales & Branch Offices

MANUFACTURED CAPITAL

Project design, engineering, construction, maintenance and management are the stages when we use materials, equipment, tools and technologies all form our manufactured capital.

INTELLECTUAL CAPITAL

Innovations around technologies for increasing project efficiency and creating knowledge continuously establish the company as a thought leader.

16 New Templatisation Solutions

07 New Service Offerings

Presentation at Various Conferences

09 Whitepapers

76 on 63
SMEs BIS Committees

390_{Cr} Value Addition
Benefits to Customers

28 Papers Published

25 Articles on Company Website

02 New Patents Filed

05 Patents till Date



SOCIAL & RELATIONSHIP CAPITAL

Powered by our different flagship programmes, along with various volunteering initiatives, we are delivering on our social responsibility. Our Corporate Sustainability Policy framework offers the foundation to build our social well-being programmes by leveraging our core capabilities. Our primary focus areas are Sustainable Livelihood, Education, Infrastructure, Health and Hygiene, and Research and Development.

8513

Corporate Volunteering Person hours

2.28 cr

Invested in CSR projects

20005

Lives Touched

2426


Employees Volunteered



Company Awards

- FIDIC Awards 2021
 Certificate of Merit for the Bangalore Water
 Supply and Sewerage Project (II)
- 13th CIDC Vishwakarma Awards 2022
 Safety, Health Environment in Construction
- ACCE(I) INSWAREB AWARD 2020
 Certificate of Merit for effective use of Pozzolana or blended cement
- ICSI National Awards 2021
 Excellence in Corporate Governance
- Asia's Best Employer Brand Awards 2021
- L&D Summit & Awards 2022
 Being conferred with the Evolution in L&D
- Tata Innovista Finalist 2021
- CII Best Case Study 2021
 National Electrical Safety, Power Quality & Reliability Circle Competition

- Global CSR Excellence Award 2022
 Rural Development / Upliftment
- Best COVID19 Solution 2022 Community Care
- Finalist of CII Design Excellence Awards 2021
 Combating COVID19
- The Institution of Engineers (India) 2021
 Innovative Industries Award for combating COVID19
- SABIC Supplier Recognition Programme 2022
 Outstanding and Significant Contribution
- Energy Leadership Award 2022
 Renewable Category
- Energy Leadership Award 2022 Non-renewable Category





People Awards

- CEO of the Year by Indian Achievers Forum Amit Sharma
- Forbes India enlistment in "Top GC-Powerlist 2021" in March 2022
- General Counsel of the Year 2021 at the 7th Edition India Legal Summit & Awards 2021
- Governance Professional of the Year award by the Institute of Company Secretaries of India in 2021 Sachin Mishra
- Woman Leader of the Organisation Nidhi Mehandiratta

- CFO100 Roll of Honor for exceptional contribution to corporate finance Gurunandan Molahalliker
- Safety Influencer Award by World of Safety Asia
 Josy Thopil
- Consulting Leader of the Year: Women in New Energy (WINE) Awards
 D R Shanti
- Technology Leader of the Year: Women in New Energy (WINE) Awards
 D Geethalakshmi



Our Presence





12% Share of International Revenue

MIDDLE EAST & AFRICA (MEA)

27% Share of International Revenue

REST OF WORLD (ROW)

NORTH AMERICA	SOUTH AMERICA	EUROPE	AFRICA	AUSTRALIA	ASIA
1. Canada	4. Brazil	5. France	15. Algeria	36. Brisbane	38. Bahrain
2. Mexico		6. Germany	16. Congo	37. Sydney	39. Bangladesh
3. USA		7. Italy	17. Egypt		40. Bhutan
		8. Netherlands	18. Ethiopia		41. China
		9. Portugal	19. Ghana		42. Fiji Islands
		10. Spain	20. Kenya		43. Indonesia
		11. Switzerland	21. Liberia		44. Japan
		12. Turkey	22. Libya		45. Jordan
		13. UK	23. Malawi		46. Kuwait
		14. Ukraine	24. Mauritius		47. Laos
			25. Mozambique		48. Lebanon
			26. Nigeria		49. Malaysia
			27. Rwanda		50. Myanmar
			28. Senegal		51. Nepal
			29. Seychelles		52. Oman
			30. Sierra Leone		53. Philippines
			31. South Africa		54. Qatar
			32. Sudan		55. Saudi Arabia
			33. Tanzania		56. Singapore
			34. Uganda		57. South Korea
			35. Zambia		58. Sri Lanka
					59. Thailand
					60. UAE
					61. Uzbekistan
					62. Vietnam
				-62	63. Yemen
		ALC: N			
	the state of the s		S	_	
		•	1 1		
			1		
					The state of the s
1				• /	
				-	
				1	
				X	K lii